BAHRIA COLLEGE KARACHI NORE I & NAVY HEIGHTS CAMPUS

TERM-II (SESSION 2020-21) MONTESSORI ADVANCE WORKSHEETS (10 – 30 September 2020)

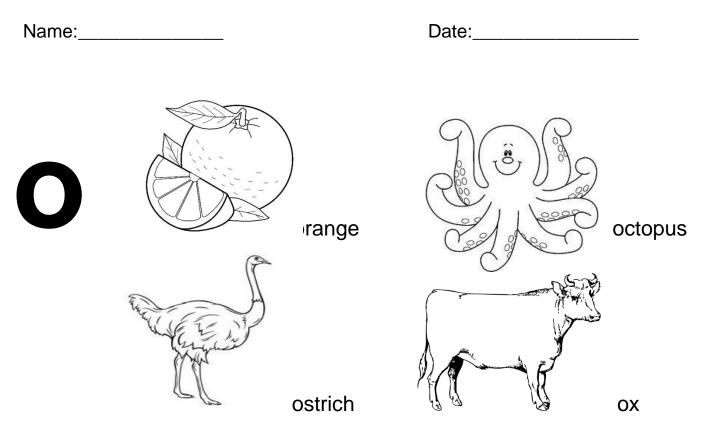
Name:		
GR#:	Section:	

Respected Parents,

Assalam o Alaikum

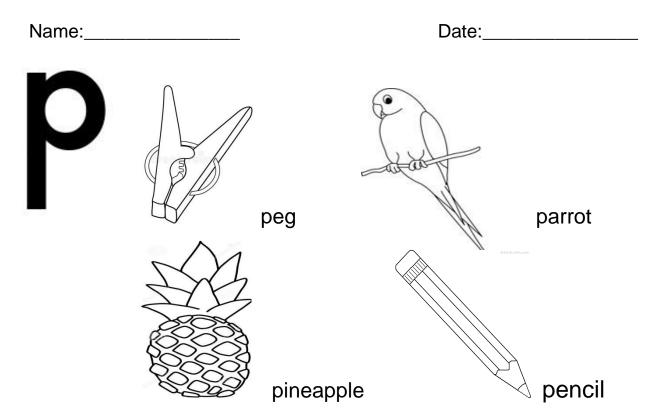
We are very grateful for the support and guidance that you are providing to your child to complete the given work independently. Hopefully your child must be enjoying his / her time at home.

- Please download and print the given worksheets. Hardcopy of this set of worksheets is also avialable (01 set per child) at Accounts Office BCK NORE-I.
- Kindly help your child to complete the given work.
- All worksheets must be completed in the assigned time i.e. 10 to 30 September 2020.
- Keep all worksheets in a folder and write child's name, class and campus (NORE-I or NH) on it.
- Submit the worksheets in the 1st week of October at Account Office of NORE-I OR Reception Navy Heights Campus.



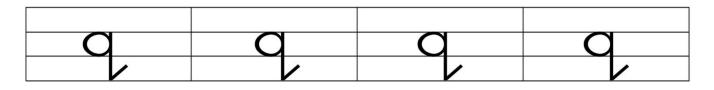
Ο	0	0	0

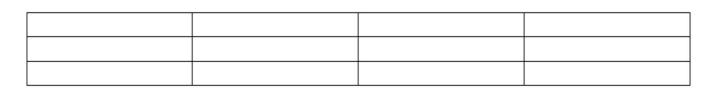
1	 	r	· · · · · · · · · · · · · · · · · · ·
1			
1			
	•	•u1	

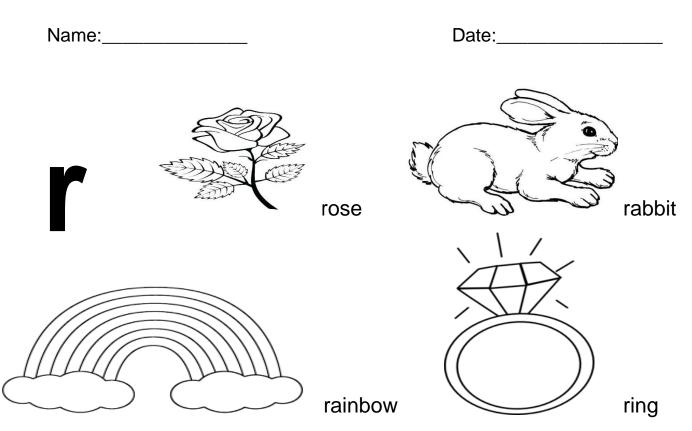


	D	D	

Name:	Date:	
	queen	quill
	quilt	quiet







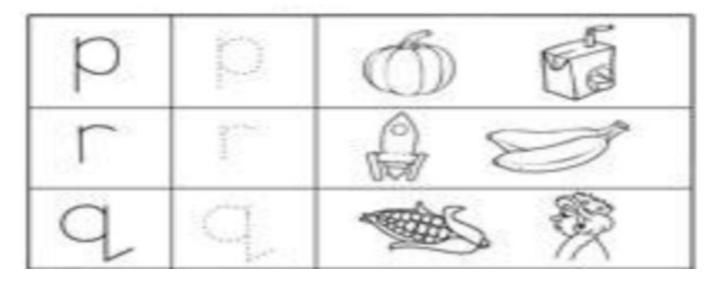
r	r	r	r

Name:_____

Date:_____


Read and write a to r

Trace and colour the picture that match with the sound.




Date:

Write the beginning sound of the picture.

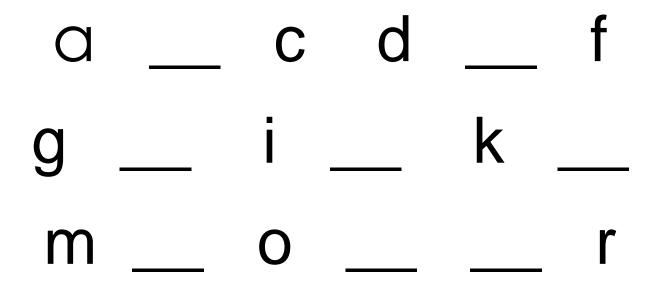


Date:				

Match the letters.




Fill in the missing letters in correct order



Date:		

Do these pictures have same sound?


Colour the yes or no face and colour all the "p" pictures!




Name:

What's that sound? Colour the picture with the same beginning sound.

Write the letter inside the circle.



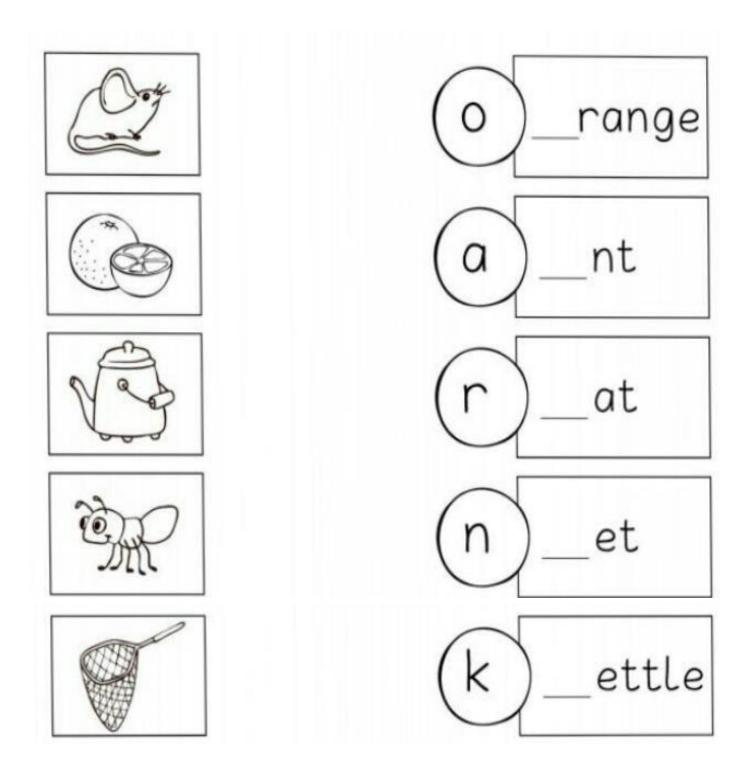
Colour the beginning sound of each picture.



Name:_____

Date:_____

Beginning sounds Match the picture to its beginning sound




Subject: Mathematics.

Name:_____

Date:_____

Draw the correct number of each item.



*What comes after.

8	
15	
17	
5	
13	
9	

6	
2	
16	
10	
14	
18	

11	
4	
7	
19	
12	
0	

Subject: Mathematics.

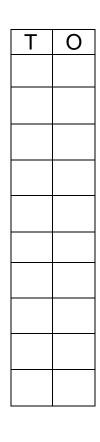
Name:_____

Date:_____

Write numbers (0-20)

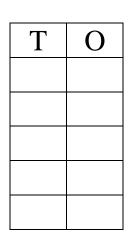
Т	0	

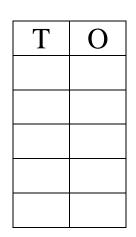


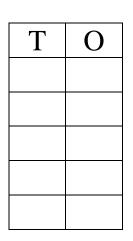


Write the numbers (21-25)

Т	Ο	
2	1	
2	2	
2	3	
2	4	
2	5	





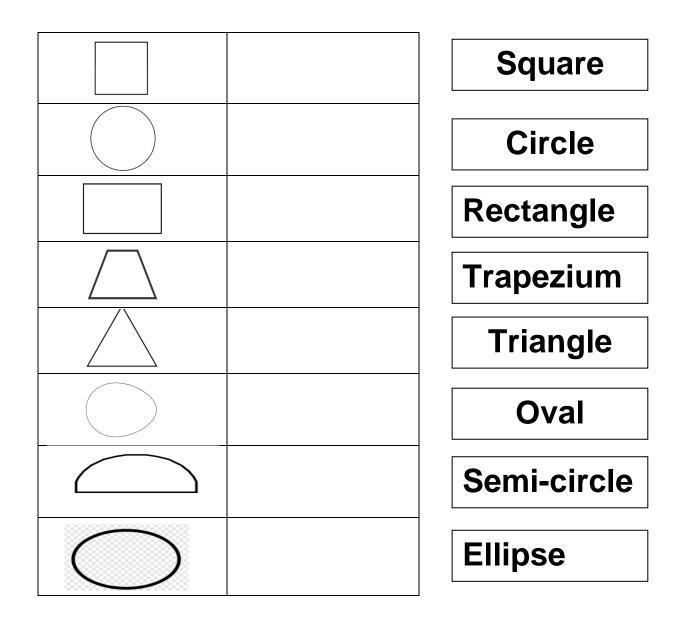


Subject: Mathematics.

Name:_____

Date:_____

Draw the shapes.




Subject: Mathematics.

Name:_____

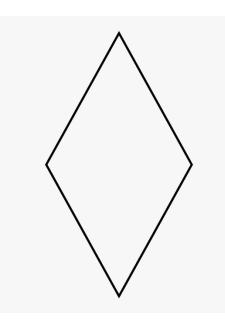
Date:_____

Colour the shapes.

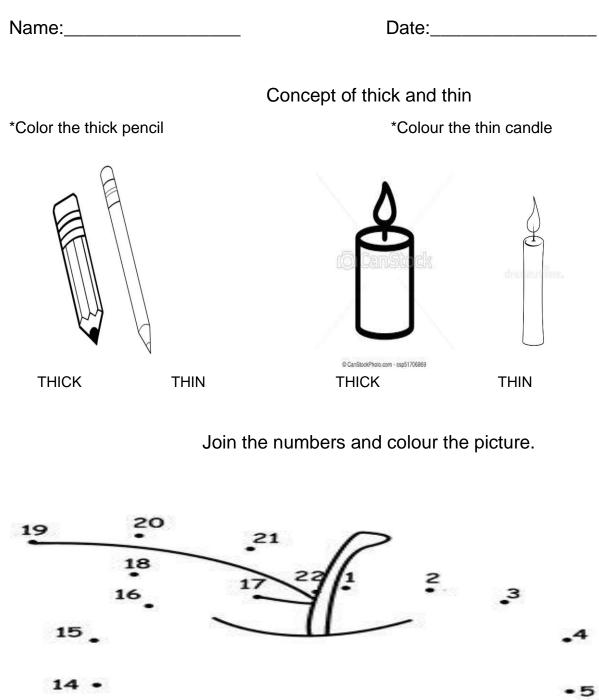




Quatrefoil



BAHRIA COLLEGE KARACHI MONTESSORI SECTION NORE 1/NAVY HEIGHTS CAMPUS CLASS: MONTESSORI ADVANCE. Subject: Mathematics.



13 •

12*

10 11 9 •5 •6

•7


8

Subject: Mathematics.


Name:_____

Date:_____


Count, colour and match with correct number.



14
15
12
11
13



Count the shapes and write the numbers below.



Name:	Date:
-------	-------

Secondary Colours

There are three secondary colours

Match the colours with their related picture.



green

purple

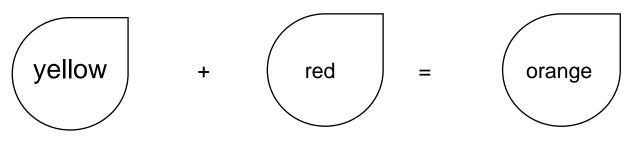


orange

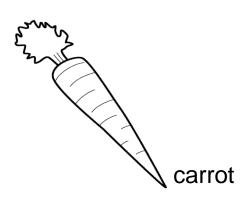
grapes

Mixing of colours

Mix two primary colours to make orange



Colour the pictures with the secondary shade after mixing





orange

Name:	Date:
	Mixing of colours
Mix tw	o primary colours to make green
blue	+ yellow = green the pictures with the secondary shade after mixing
<pre></pre>	grapes grapes pear
	Mixing of colours
Mix tw	o primary colours to make purple
red	+ blue = purple
Colour the p	pictures with the secondary shade after mixing
	Systematic and the second seco

Name:_____

Date:_____

Healthy Habits


 \succ Colour the healthy habits.



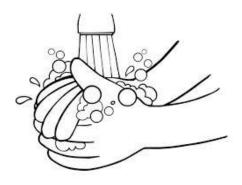
Brush your teeth twice a day



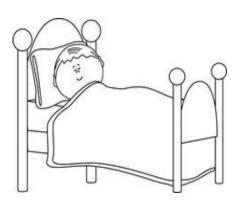
Take shower everyday



Keep the environment clean



Wash your hands



Sleep early



Eat healthy food

Subject: Art Activity

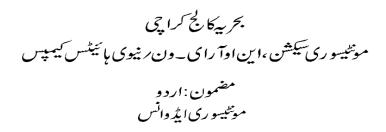
Name: _____


Date:

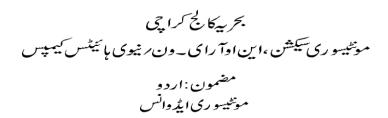
THUMB PRINT ACTIVITY

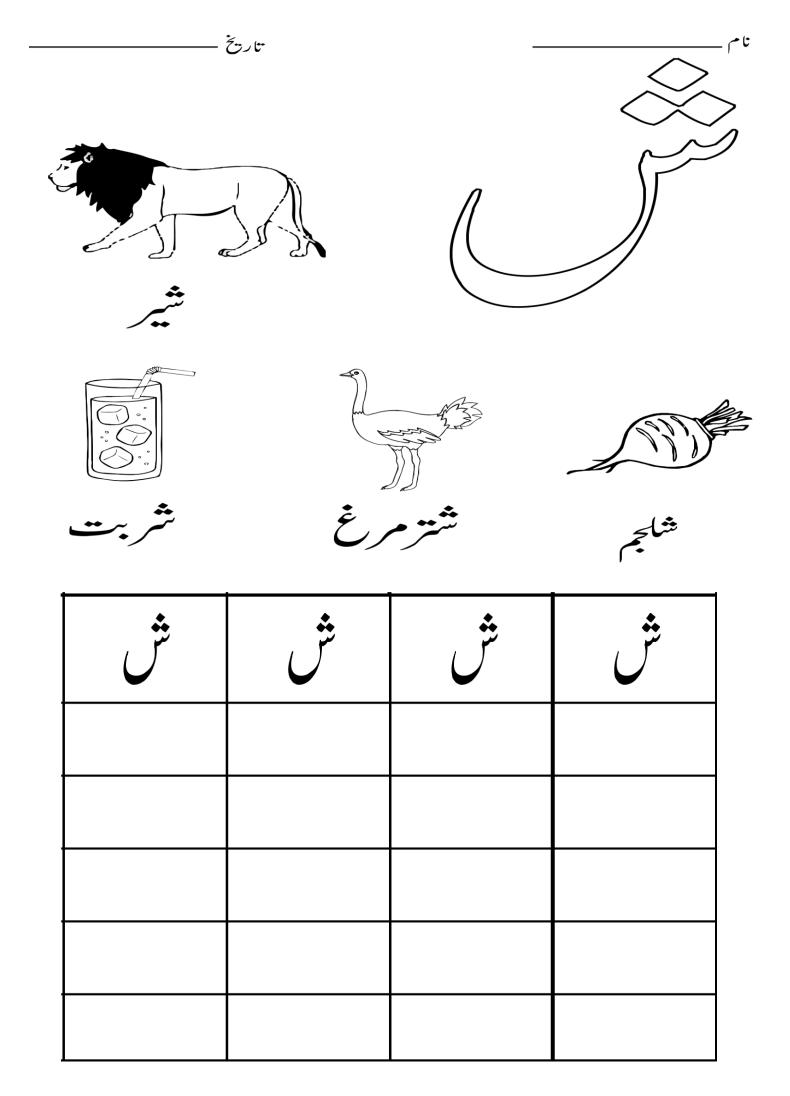
Dip Your Thumb in Paint and Print inside the balloon. Do colouring in girl 's dress with pencil colours.

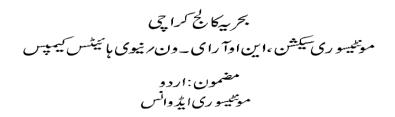














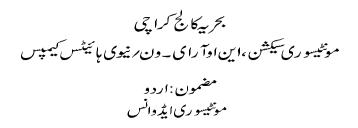







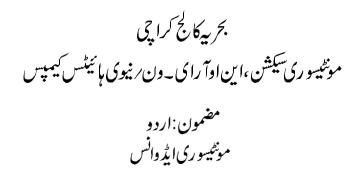
نام _

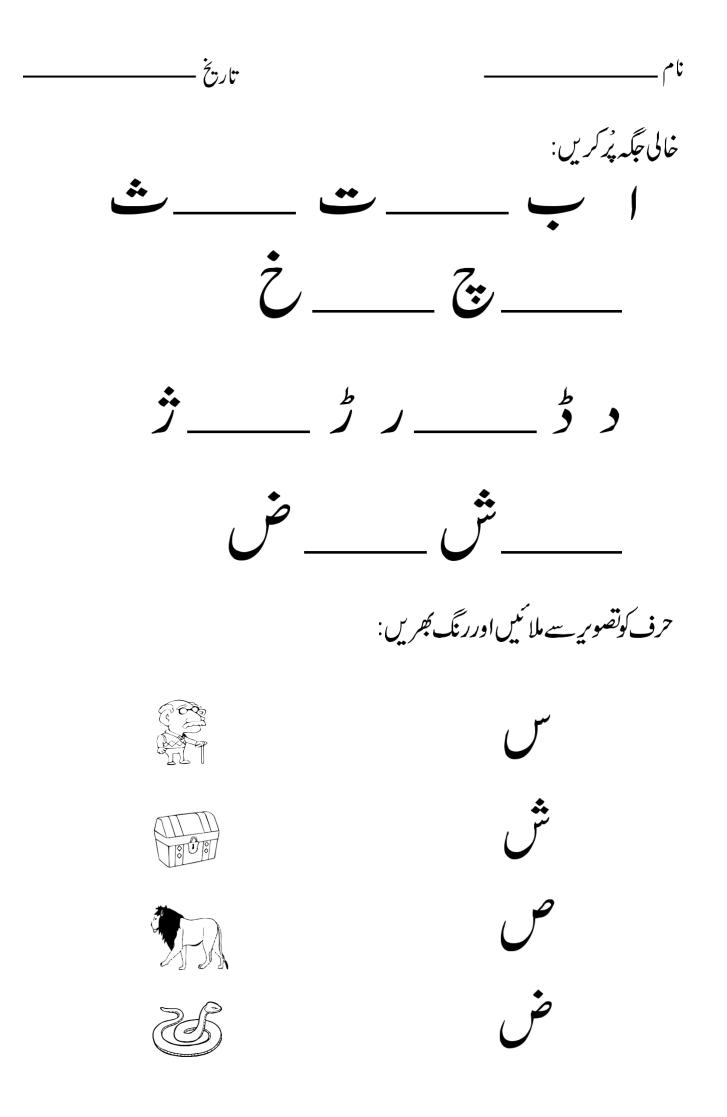
ص	ص	ص	ص

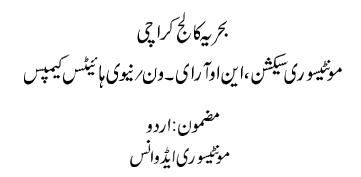





ض ض ض ص ______









نام. تصوير يبجإن كريهلاحرف لكهين

